Louisiana - Pacific Corporation

Goldman Sachs Basic Materials Conference May 17, 2007





Forward Looking Statements

This presentation contains statements concerning Louisiana-Pacific Corporation's (LP) future results and performance that are forwardlooking statements within the meaning of the Private Securities Litigation Reform Act of 1995. The accuracy of such statements is subject to a number of risks, uncertainties and assumptions that may cause actual results to differ materially from those projected, including, but not limited to, the effect of general economic conditions, including the level of interest rates and housing starts, market demand for the company's products, and prices for structural products; the effect of forestry, land use, environmental and other governmental regulations; the ability to obtain regulatory approvals, and the risk of losses from fires, floods and other natural disasters. These and other factors that could cause or contribute to actual results differing materially from such forward-looking statements are discussed in greater detail in the company's Securities and Exchange Commission filings.



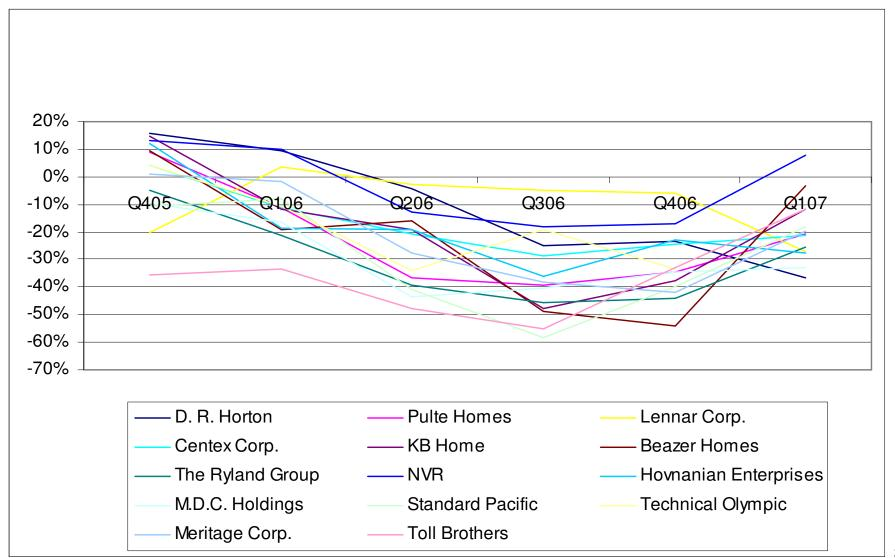
Market Outlook – Demand

- New construction housing demand:
 - Residential housing activity began slowing last Spring: unsold home inventory high but appears to be leveling, new order rates down, pricing pressure in many markets, sub-prime market may extend slowdown, land liquidation occurring
 - Positive long term trends and demographics including: household formations, immigration, affordable interest rates
 - Sustainable at 1.85 1.95 million starts per year (2005-2015)
 Source: The State of the Nation's Housing 2004, Joint Center for Housing Studies of Harvard University
- Repair / remodel demand continues to grow:
 - More and older houses in the existing stock
 - Rise of "big box retailers" and availability of "installed sales" is making access easier
- Commercial and light industrial picked up in 2005/2006 and is showing continued strength



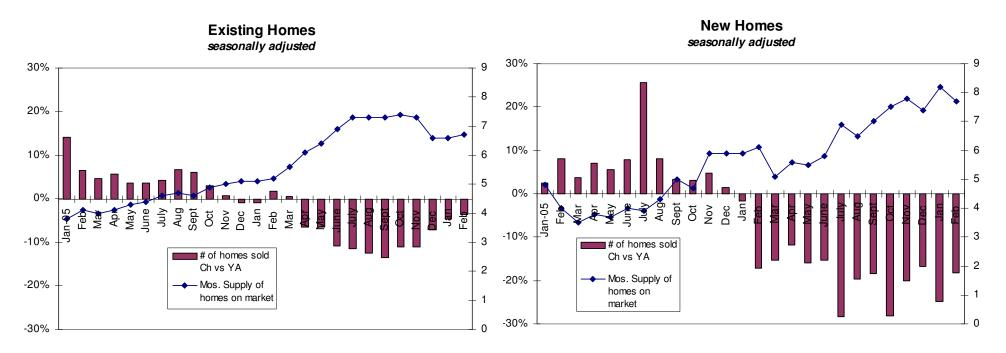
Builder New Order Trends

Year over Year % Change





Home Inventory Trend



Source: US Census Bureau

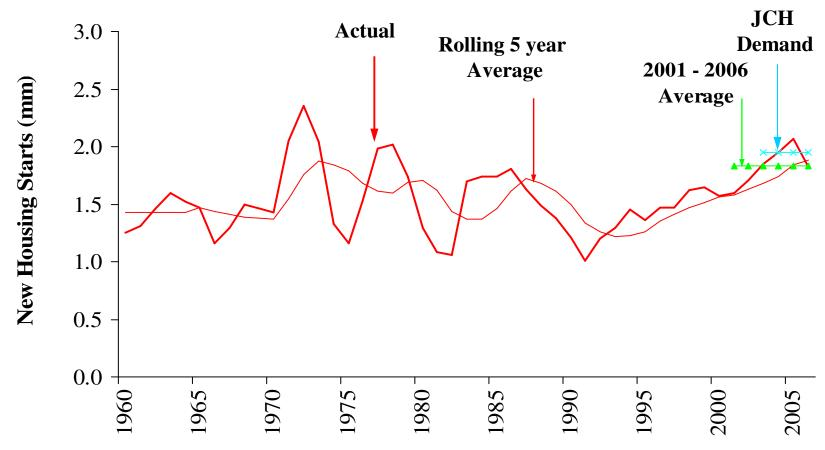
Analysis:

- Existing home sales have bottomed out
- New home sales continue to bounce along the bottom and inventory exceeds the current deman



Home Building Demand – History

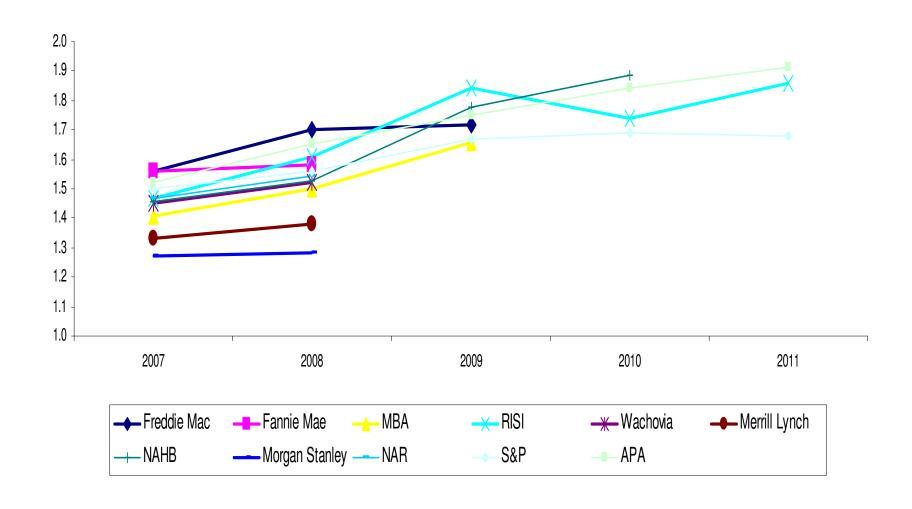
Housing Starts (single and multi-family)



Sources: US Department of Commerce; RISI February 2007 5 year forecast; and the State of the Nation's Housing – 2004, Joint Center for Housing Studies of Harvard University (JCH)



Home Building Demand – Forecasts Housing Starts (single and multi-family)

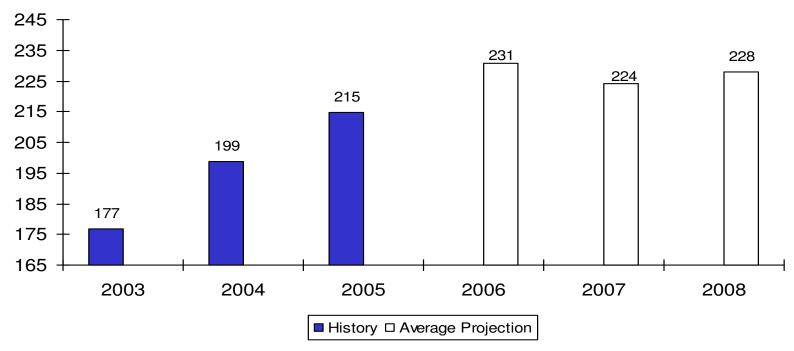




Market Outlook – R & R

R&R Spending (\$B)

Annualized, Seasonally Adjusted



Sources: US Census Bureau, RISI, NAHB, JCHS

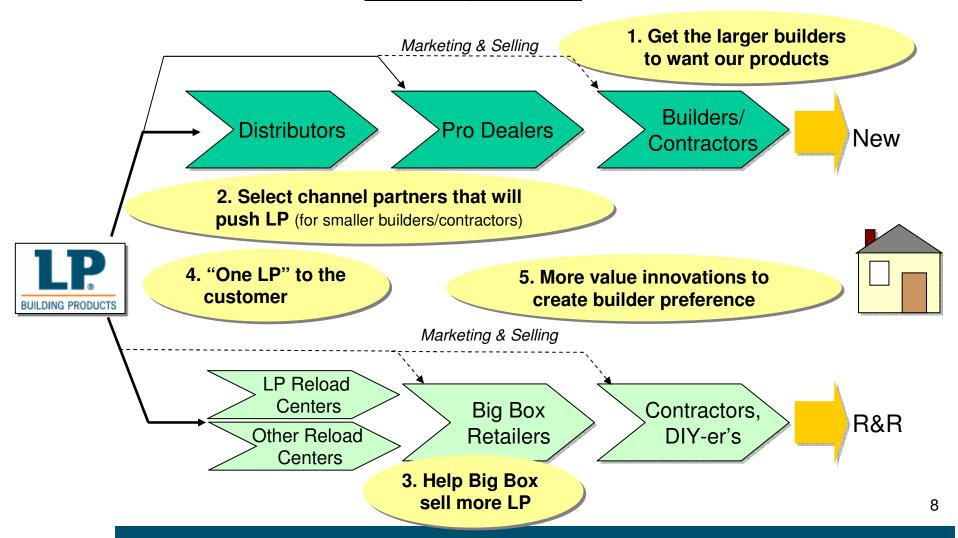
Analysis:

 R&R spending is projected to dip slightly this year, then continues its upward trend in 2008



LP Channel Strategy: Preference for LP Products

5 Strategic Goals





LP's Business Segments

OSB

- Commodity Panels
- TechShield
- Flooring
- Web Stock, Rimboard

Engineered Wood Products

- LVL
- I Joist
- Emerging ...OrientedStrand Lumber(OSL)

Siding

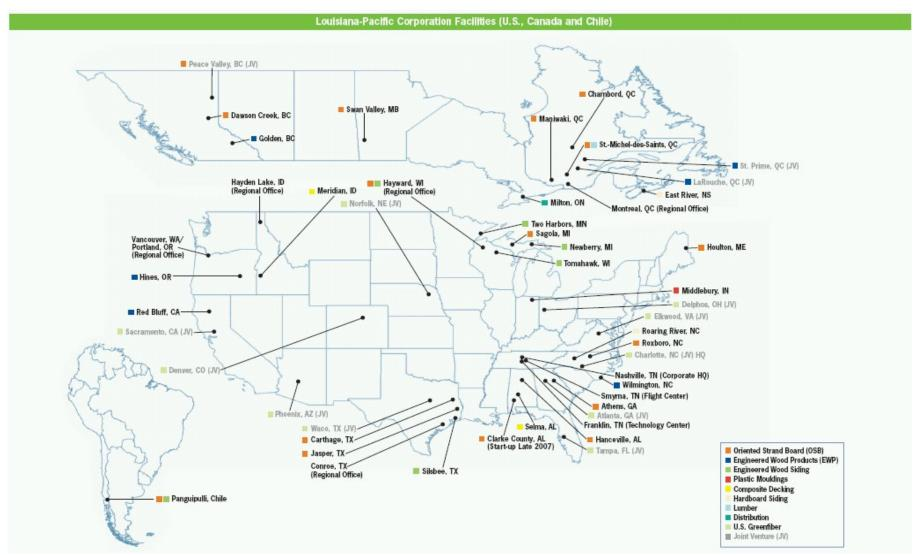
- SmartSide OSB Siding
- Exterior Hardboard Siding
- Exterior Trim, Soffit, Fascia

Other Building Products

- Composite Decking
- Moulding
- Chile OSB ...
 International
- U.S. Greenfiber




Map of LP Facilities





Oriented Strand Board (OSB)



- #1 North American OSB producer with about 24% market share ... about 15% share of structural panels
- Broad commodity and value-added product line
- Best geographic coverage allows for a low delivered cost
- Growth through existing mill investments and new mills

Mill capacities:

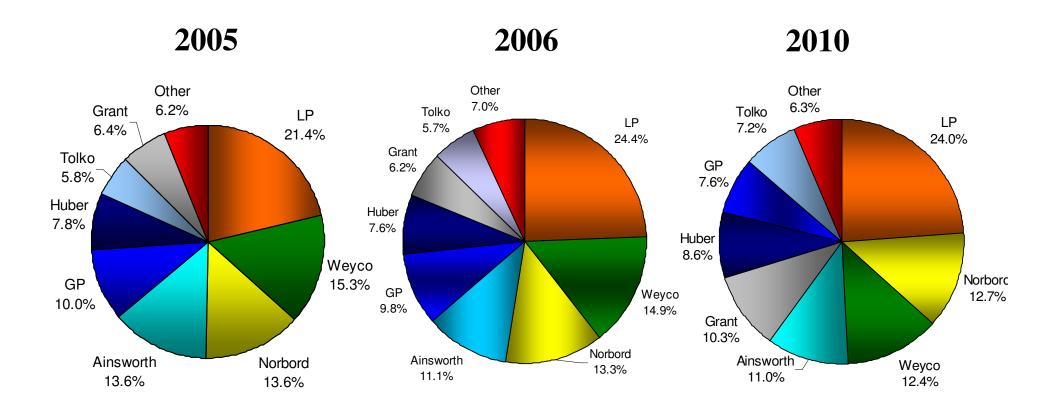
13 mills - 5.7 bsf

Peace Valley JV – 800 mmsf

Alabama under construction – 700 mmsf



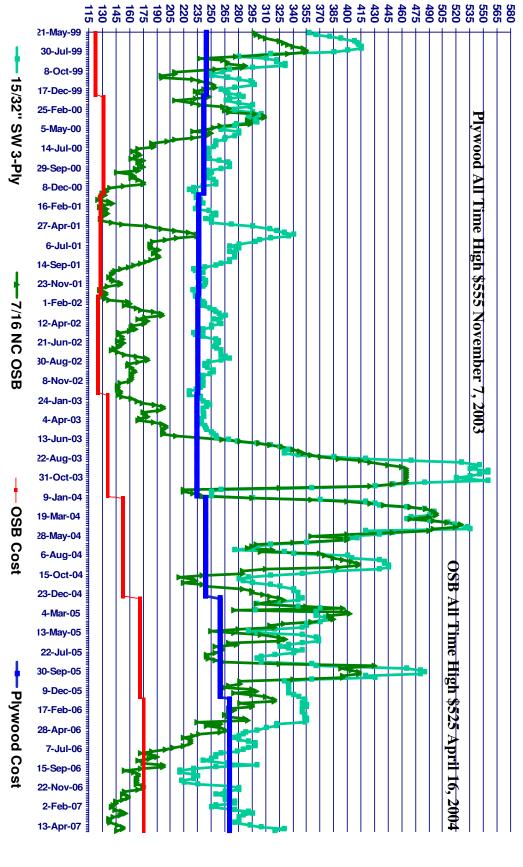
North America OSB Market Shares





OSB and Plywood Pricing May 21, 1999 – April 27, 2007

\$/MBF

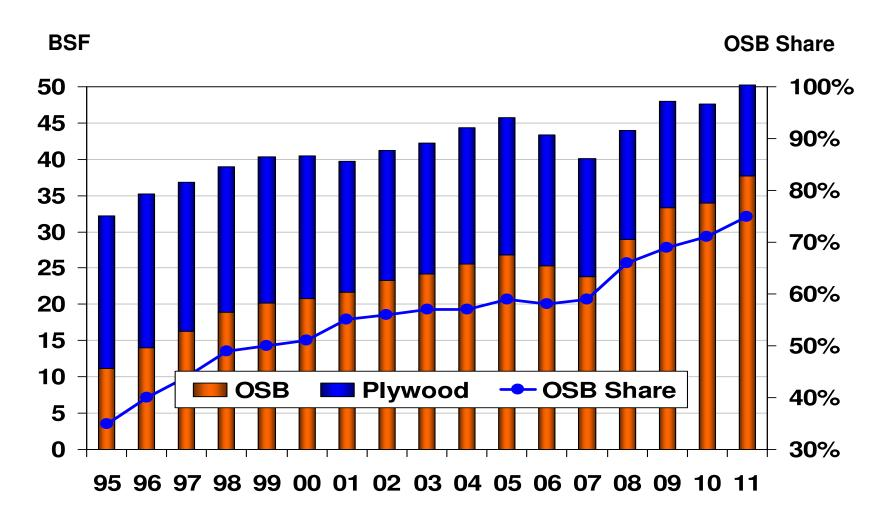


Source: RISI Estimated Cash Costs, Random Lengths

BUILD WITH US:



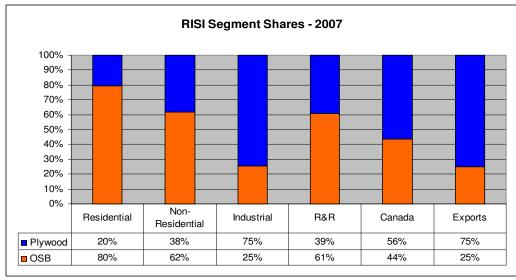
Structural Panel Demand – North America

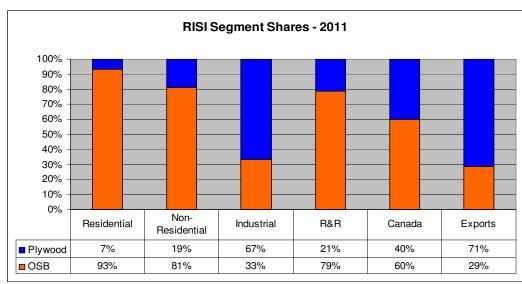


Source: RISI February 2007, 5 year forecast



Structural Panel Share by Application





Source: RISI February 2007 5-year forecast



Engineered Wood Products



- #1 position in solid-sawn I-Joist
- #3 overall position EWP
- Adding Oriented Strand Lumber capability
- Supportive and growing customer base (#1 supplier to 2-step independent distribution)

Mill capacities:

LVL - 12.1 mmcf

- Murphy marketing agreement (2008)

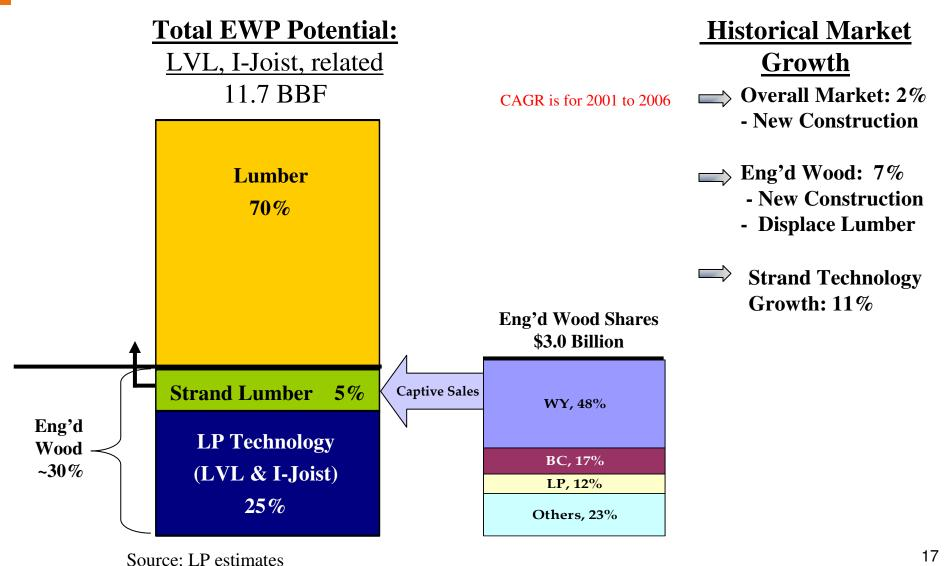
I-Joist - 80 mmlf

- 140 mmlf (Abitibi JV)

OSL - 7 mmcf (2008)



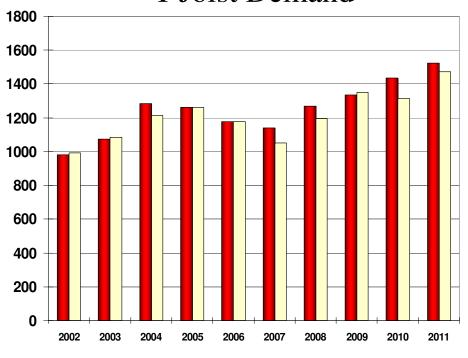
LP Growth Potential for Engineered Wood Products



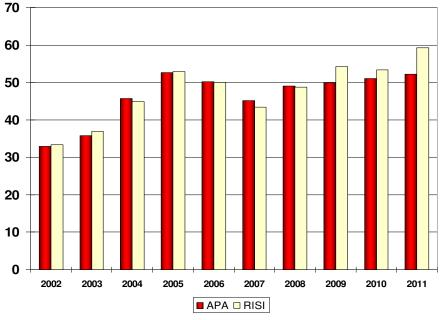


I-Joist and LVL Volume Growth





LVL Demand



Source: RISI/APA estimates / forecasts



OSL Expands "LP House"







- Smart Side product line exhibiting strong growth:
 - Family of products lap, panel, trim, fascia, soffit
 - Lower installed cost than Fiber Cement, Aluminum, and Wood
 - Curb appeal / outstanding performance
- Hardboard lowest cost and broadest product line in the industry

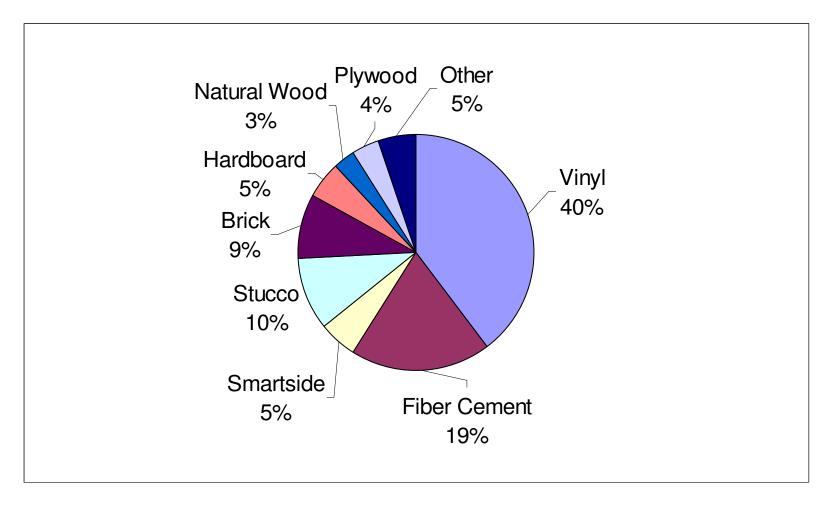
Mill capacities:

4 SmartSide mills - 900 mmsf

2 Hardboard mills - 550 mmsf




Exterior Siding Market by Category – 2005



Total Siding Demand in North America in 2005 = 11 billion square feet

Source: Ciprus, Freedonia, James Hardie, LP Internal



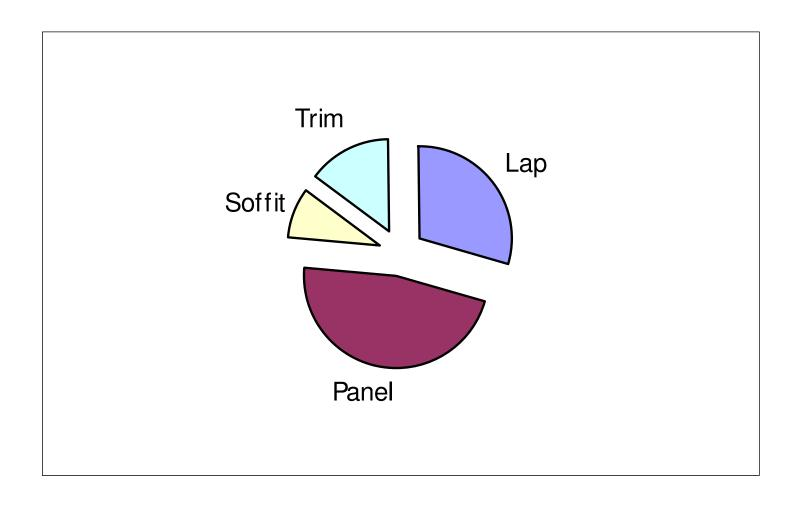









LP Siding Segment Products





Other Building Products



- Outdoor Living top 5 position, single plant scenario, focus on profitability
- Chile current mill supports early South American growth; another to be completed late in 2007 for further international growth
- Mouldings profitable interior business with ability to broaden product line
- U.S. GreenFiber largest cellulose insulation business in North America (50%-owned JV)

Mill capacities:

Decking - 90 mmlf

Chile – 130 mmsf; 150 mmsf being added

Moulding – 300 mmlf

U.S. GreenFiber – 14 facilities

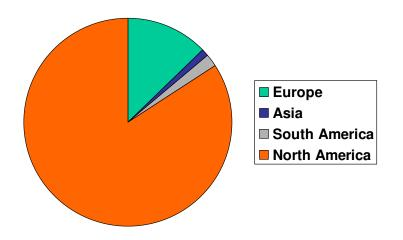


International – Situation Analysis

Global OSB = 27 billion SF; U.S. comprises 85 %

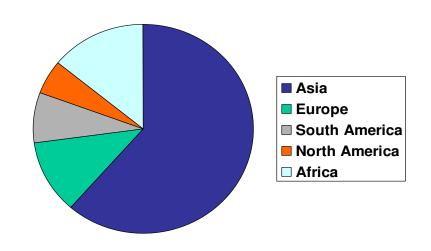
2005 Global OSB Demand

27 Billion SF



World Population By Region

6.4 Billion People



Current market

Theoretical opportunity

The opportunity for OSB is just emerging



2007 Outlook / Actions

- Limited housing recovery expected
- Challenging from an earnings perspective
- Continued focus on cost reductions and improvements throughout the organization
- Drive marketing and sales activities to take share
- Complete new mills under construction to set us up for hitting the new home construction recovery in full stride
- Take advantage of financial flexibility afforded by strong balance sheet to grow through the cycle